Product datasheet Characteristics

XU2S18PP340DR

light curtain receiver XU2-S - detection of body -750..1200 mm - 12..24 V



Main

Main		
Range of product	Preventa Safety detection	
Product or component type	Safety thru-beam receiver photo-electric sensors	
Device short name	XU2S	
Product compatibility	XPSCM1144 XPSCM1144P	for sheet
Output type	1 safety outputs OSSD PNP	
[Sn] nominal sensing distance	8 m	

Complementary

		Q
Complementary		ty of these
Complementary		q
Detection system	Transmitter-receiver system	reliability.
[Us] rated supply voltage	1224 V DC (1030 V) against reverse polarity	it م
Current consumption	<= 35 mA no-load	suitability
Line of sight type	Along case axis	
Electrical connection	1 male connector M12 4 pins	deterning
Tightening torque	24 N.m fixing nut 2 N.m connector	d for dett
Marking	CE	esn e
Material	Case : nickel plated brass Lenses : PMMA (polymethyl methacrylate)	s not to b
Product weight	0.08 kg	and is

Environment

Product weight	0.08 kg]
Environment		
Ambient air temperature for operation	-2555 °C	
Ambient air temperature for storage	-4070 °C	
IP degree of protection	IP67 conforming to EN/IEC 60529	
Shock resistance	30 gn (3 axes : 3 times) conforming to EN/IEC 60068-2-27	
Vibration resistance	7 gn (f = 1055 Hz) conforming to EN/IEC 60068-2-6	
Offer Sustainability		
RoHS (date code: YYWW)	Compliant - since 1440 - Schneider Electric declaration of conformity	 F
	Schneider Electric declaration of conformity	

Offer Sustainability

RoHS (date code: YYWW)	Compliant - since 1440 - Schneider Electric declaration of conformity
	Schneider Electric declaration of conformity

Reference not containing SVHC above the threshold Reference not containing SVHC above the threshold

Contractual warranty

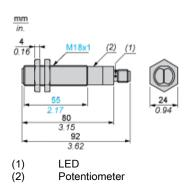
Warranty period

18 months

Product datasheet Dimensions Drawings

XU2S18PP340DR

Dimensions



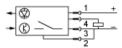
XU2S18PP340DR

Wiring Schemes (3-wire DC)

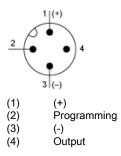
Receiver

Light switching (no object present). PNP output

Dark switching (no object present). PNP output



Connector Pin View

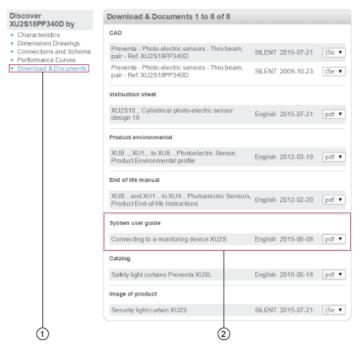


Product datasheet

XU2S18PP340DR

Connections and Schema

Connecting to a Safety Module



1: Click on Download & Documents

2: Click on System user guide

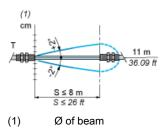
To have all connection schematics concerning our safety module, select "download and document" and download the file "Connecting to a monitoring device XU2S"

Product datasheet Performance Curves

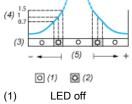
XU2S18PP340DR

Curves

Infrared Detection Curve







- LED on
- Red LED
- (2) (3) (4) (5) Signal level
- Optimum alignment